



Application Aluminium

Optical temperature measurement during extrusion, forging and rolling of aluminium







Optical temperature measurement of aluminium

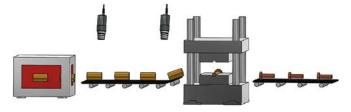
The acquisition of thermal radiation for measuring the temperature of aluminium is one of the most difficult measuring tasks in radiation thermometry. On the one hand, aluminium is a very poor source of radiant heat, so that infrared radiation is extremely low, especially at low temperatures. On the other hand, the surface properties and thus the emissivity of aluminium can vary considerably. Ordinary pyrometers react extremely to such influences, so that no reliable temperature measurement is possible. Therefore, suitable devices must be used for the different measuring points.

Patented measuring method for low temperatures

Based on a patented measurement value processing and constant light technology, KELLER ITS has developed a short-wave measuring pyrometer which can reliably detect and evaluate even the smallest photo currents in the picoamp range. This has been made possible by a combination of light-intensive optics, a highly sensitive photodiode, an extremely low-noise signal processing as well as an adaptive software algorithm to compensate for the influence of ambient temperature. Even in the worst case scenario, i.e. with bare metals with an emissivity of only 10 % and with at the same time the fastest measuring time of a few milliseconds, the pyrometers deliver stable measured values even from 75 °C.


_ Aluminium forging

Before forging, rolling or extrusion, the billets, ingots or slabs are heated up. Since the forging temperature is close to the melting temperature of aluminium, this is a decisive, quality-relevant factor. In order to simultaneously achieve a high material throughput and short cycle times for automatic hot pressing, fast and precise monitoring and maintenance of a constant process temperature is required.



_ Aluminium extrusion press

The overall temperature balance of an extrusion press is decisive for the press speed and the quality of the extrusion strand. The billet, the billet holder and the tools are preheated. In addition, frictional heat is generated by the forming process. The temperature of the profile strand increases from the beginning to the end. Too high temperatures can lead to hot or transverse cracks and thus to damage to the profile strand. If the block temperature is too cold, the wear of the die increases. A non-destructive, fast and safe temperature measurement at the exit of the extrusion press is decisive for a high product quality.



Measuring solution

The CellaTemp® PA/PX 69 is used to measure the profile at the extruder outlet. The EERC algorithm (Extended Emissivity Ratio Correction) integrated in the pyrometer ensures a reliable measurement signal even with different aluminium alloys and profile surfaces. For low temperatures, for example after quenching, the CellaTemp® PA 28/29, PX 28/29, PK 25 or PKL 29 types are used depending on the measuring range. Due to the selective measuring wavelength, the pyrometers do not react to interfering reflections from daylight. It is therefore possible to measure the temperature of bare metals with low emissivity and low temperatures from a safe distance.

Depending on the temperature range, the size of the object and the measuring distance, there are different types of devices available.

To check the alignment to the measuring point, CellaTemp® PA/PX can be equipped with a through-the-lens sighting, a laser pilot light or a video camera. The measuring distance is continuously adjustable via the focusable optics by means of a worm thread very precisely in the range from 300 mm to infinity. On the bright display the production temperature can be read at any time, even from a distance of several meters.

The CellaTemp® PKL 29 is equipped with a green LED pilot light. It indicates the exact size of the measuring field.

_ IO-Link Interface Technology

In addition to the classic 0(4)-20 mA current output and switching output, the pyrometers of the CellaTemp® PK and CellaTemp® PX series are equipped with the innovative IO-Link interface. Due to its simple electrical and software integration into automation systems, IO-Link is referred to as the industry's USB interface for plant and machine control. All established manufacturers of programmable logic controllers (PLC) have been involved in the specification and development of this worldwide standardized interface technology according to IEC 61131-9. This means that devices can be used for process automation and enable consistent communication from the lowest field level over the control level to the ERP system.

Using the digital communication interface, further signals, diagnostic data and status messages are transmitted to the control system in parallel to the measuring and switching signal. Depending on the material and the operating conditions, the configuration parameters of the pyrometers can also be dynamically adjusted during operation.



Measuring systems


Pyrometer	Design	Measuring range	Sighting device	Interface	Mounting accessories
PK 25 AF 1	stationary	75 – 650°C	-	IO-Link	PS 01/I AF 2 PS 11/U AF 1
PKL 29 AF 1	stationary	180 – 1200 °C	LED pilot light	IO-Link	PS 01/I AF 2 PS 11/U AF 1
PX 28 AF 10(/L)	stationary	75 – 650°C	Through-the-lens-sighting or laser pilot light (/L)	IO-Link	PA 20-071 PA 83-010
PA 28 AF 10(/L)				RS 485	
PX 29 AF 10(/L)	stationary	150 - 800°C	Through-the-lens-sighting or laser pilot light (/L)	IO-Link	PA 20-071 PA 83-010
PA 29 AF 10(/L)				RS 485	
PX 29 AF 21(/L)	stationary	180 – 1200°C	Through-the-lens-sighting or laser pilot light (/L)	IO-Link	PA 20-071 PA 83-010
PA 29 AF 21(/L)				RS 485	
PX 69 AF 1(/L)	stationary	300 - 800°C	Through-the-lens-sighting or laser pilot light (/L)	IO-Link	PA 20-071 PA 83-010
PA 69 AF 1(/L)				RS 485	
PT 128 AF 10	portable	75 – 650°C	Through-the-lens-sighting	USB	_
PT 129 AF 10	portable	150 - 800°C	Through-the-lens-sighting	USB	_
PT 129 AF 21	portable	180 – 1200 °C	Through-the-lens-sighting	USB	_

_ Mountings

Mounting PA 83-010

consisting of:

- Cooling jacket PA 20/M AF 1
- Air purge PZ 20/A AF 1
- Intermediate tube PZ 20/C
- Clamping collar PZ 20/L AF 2
- Dust stop PZ 10/T
- Flange PB 08/R AF 1
- Mounting PB 08/Q AF 1



Mounting PA 20-071

consisting of:

- Mounting bracket PA 11/U
- Mounting angle, adjustable PA 11/K



__ Accessories



Mounting bracket with 2 shaft nuts PA 11/U



Quartz window PS 01/I AF 2



Mounting angle PS 11/U AF 1



Portable pyrometer CellaPort PT series











Keller HCW GmbH Infrared Temperature Solutions (ITS) Carl-Keller-Straße 2-10 49479 Ibbenbüren-Laggenbeck Germany

www.keller.de/its Tel. +49 (0) 5451 850 Fax +49 (0) 5451 85412 its@keller.de

_ Sales and Service Center

Frankreich

www.keller.de/its Tel. +33 (0) 951 453050 its@keller.de

Italien

www.giga-tech.it Tel. +39 (0) 296489130 contatti@giga-tech.it

Österreich

www.sensotec.at Tel. +43 313 551 650 office@sensotec.at

Russland

www.ampermetr.com Tel. +7 343 384 55 45 info@ampermetr.com

Spanien

www.umi.es Tel. +34 94 446 62 50 comercial@umi.es

China

www.keller-its.cn Tel. +86 (0) 10 828 679-20 keller@germantech.com.cn

Indien

www.keller-itsindia.com Tel. +91 (0) 98841 11025 info@keller-itsindia.com

Когеа

www.ultratec.co.kr Tel. +82 (0) 70 8282 5979 ellen@ultratec.co.kr

